


PRODUCT: 2HP SELECT SERIES II FOUNTAINS

TARGET: WATER AERATION

The Fountain Experts



• 10.7m wide

1. Super Lily

WHY CHOOSE A SELECT SERIES II FOUNTAIN?

FEATURES AND BENEFITS

- •The only 2HP Aeration Fountain available with Plug 'n' Play Operation
- Choose 1 of the 5 patterns from available stock
- High strength pump components
- High performance
- Lightweight propellers increase motor life
- Easy clean, high strength composite protective screen
- Vertical or Horizontal configuration available
- Aerates up to 4,050m²
- Operates in as little as 1.1m of water depth
- Optional cable lengths & quick disconnects
- Control Panel Commercially suitable with timers
- 2-year Warranty

WHAT COMES IN THE KIT

2-Tier pattern & quite wind resistant.



2HP motor with protective screen (240V, 10 amp, single-phase)

Commercial grade control panel with twin motor & light timers



0

Fountain Float



Your choice of motor cord length: 45m or 60m



2 mooring stakes and 30m mooring rope

Choose 1 of the 5 patterns from available stock (Super Lily, Super Jimmy, Spider & Arch, Pentalator and Scepter)



High, heavy centre stream, lower arching streams.

3.7m high 4.0m wide



Head Office: 41 Yazaki Way, Carrum Downs, Vic. Australia 3201 | Phone: 03 9071 2442 For more information visit www.AQUATICTECHNOLOGIES.com.au



These long-lasting and reliable US-made display aerator water fountains are crafted from high-strength composite materials. These high-performance aerators don't just give you that next-level visual appeal - they're incredibly effective in keeping your water quality healthy for longer too.

These medium-sized aerator fountains have been engineered for minimal motor stress for long-term use. High or wide spray patterns give you some spectacular visual displays for years and years to come. All this and more, with low power consumption to enable you to save energy.

The 2HP Select Series features a wide range of spray patterns fit for various sizes and shapes of dams and lakes. Perfect for both deep and shallow water, these aerator fountains are easy to operate under any conditions and feature a full commercial grade control panel with both light and pump motor timers.

ILLUMINATE YOUR WATER IN THE DARKNESS...


Select either: White LED lights OR Red, Green, Blue random sequencing LED lights

- Light cord with quick disconnect available in 45m or 60m
- Attaches directly to the fountain float



Red, Green, Blue random sequencing LED lights







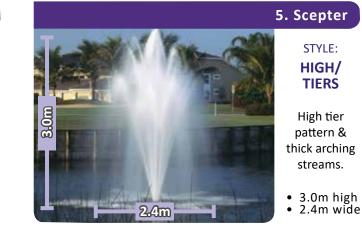


3. Spider & Arch

STYLE: HIGH/ WIDE

Coherent streams 8 Beautiful, high, heavy, streams & 8 wide. low heavy streams.

• 3.0m high 2.4m wide





Head Office: 41 Yazaki Way, Carrum Downs, Vic. Australia 3201 | Phone: 03 9071 2442 For more information visit **www.AQUATICTECHNOLOGIES.com.au**